

ROLLEX MEDICAL AUSTRALIA


PO BOX 170, Mt Kuring-Gai, NSW, 2080, Australia

Phone: 1300 880 441 Fax: 02 9457 6516


Web: www.rollexmedical.com.au Email: sales@rollexmedical.com

LAE 3 Fridge Controller Guide

This display shows the temperature. This reading is showing 3°. When the light is showing below the snowflake, this means the compressor is running.



This button is to check the low temperature.



This low temperature is reading -1°

This button is to check the high temperature.



This high temperature is reading 12°

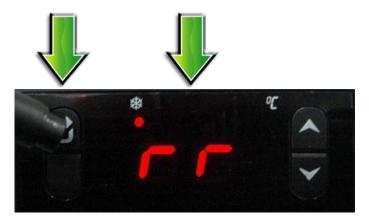


When the display reads "AL" this means the high or low temperature has been surpassed. To silence the alarm press the up/down buttons. The current temperature may also display between the AL flashing on the screen.



Press the up/down arrows to check why it alarmed before resetting the memory.

Resetting the memory will remove ALL the data stored in memory, including the high & low temperature and alarm readings. To reset the memory, **press and hold** the top left button with the two chasing arrows for 3 seconds until "rr" is displayed.



If you would like any further clarification on any of these matters please get in touch with us.

Rollex Medical Australia

NSW, QLD, ACT, WA: 11 Vangeli Street, Arndell Park, NSW 2148

VIC, TAS, SA, NT: 3/16 Curie Court, Seaford, VIC 3198

Freephone: 1300 880 441 Fax: 1300 880 451

Email (Sales): sales@rollexmedical.com

Email (Service): service@rollexmedical.com

